The use of Anaerobic Digestion Process in the Treatment of Dairy Wastewater by Microorganisms Derived from Sewage Wasted Sludge

Ahmed Hassoon Ali

Nidaa Adel Jasem

University of Al-Mustansiriy College of Engineering Environmental Eng. Dep. University of Al-Mustansiriy College of Engineering Highways and Transportation Dep. mail:nidaa_jamal@yahoo.com Hadi Ghali Attia

University of Al-Mustansiriy College of Engineering Environmental Eng. Dep.

Abstract

The aim of this work is to determine the potential use of sewage wasted sludge (SWS) as a source for heterogeneous microorganisms to be used in dairy wastewater treatment by anaerobic suspended digestion process. A lab scale stainless steel reactor was designed with dimensions of 600 mm height and 350 mm inner diameter. Different operating conditions of the treatment process were studied such as the organic loading rate (OLR), temperature and hydraulic retention time (HRT). For 14 days operation period, the results of the anaerobic digestion were expressed in terms of COD, BOD, TDS and TSS reduction. The effect of temperature was investigated by operating the reactor at temperature range of 20-40°C and the optimum reduction has been observed at 35 °C. The maximum removal efficiency was obtained at an OLR of 0.5 kg/m³.day and 72 hr HRT, at which COD, BOD, TDS and TDS were removed by 80%, 88%, 90% and 93% respectively. Keywords: Sewage Wasted sludge (SWS), Heterogeneous microorganisms, Anaerobic digestion Dairy wastewater.

الخلاصة

ألهدف من هذه الدراسة هو تقييم أمكانيه استخدام مخلفات الحماة للمياه المتخلفة كمصدر لمختلف ألأحياء ألمجهريه لاستخدامها في معالجه مخلفات مياه ألألبان بواسطة عمليه الهضم اللاهواني. تم تصميم مفاعل مختبري من الحديد المغلون ذو أبعاد 600 ملم ارتفاع و 350 ملم قطر داخلي. تمت عمليه المعالجة تحت ظروف تشغيلية مختلفة وهي معدل ألأحمال العضوية (OLR)، درجه الحرارة وفترة المكوث الهيدروليكي (HRT). بعد فترة تشغيلية مختلفة فأن نتائج الهضم أللآهواني تم التعبير عنها بدلاله المتطلب الكيمياني للأوكسجين (COD)، المتطلب الحيوي للأوكسجين عن طريق تشغيل المفاعل تحت مدى تراوح بين 20-40 م⁶ وأفضل أزاله لكل المحددات المدروسة كانت عند درجه حرارة عن طريق تشغيل المفاعل تحت مدى تراوح بين 20-40 م⁶ وأفضل أزاله لكل المحددات المدروسة كانت عند درجه حرارة مكوث هيدروليكي مقدارها تم الحصول عليها عند معدل حمل عضوي (NLR) مقداره وقتره المتطلب الحيوي مكوث هيدروليكي مقدارها تم المعالية (COD) و المواد ألصلبه العالقة الكلية (COD)، المتطلب الحرارة تم اختبارها عن طريق تشغيل المفاعل تحت مدى تراوح بين 20-40 م⁶ وأفضل أزاله لكل المحددات المدروسة كانت عند درجه حرارة مكوث هيدروليكي مقدارها مراله تم الحصول عليها عند معدل حمل عضوي (RLR) مقداره روسة كانت عدد درجه مرارة مكوث هيدروليكي مقدارها راله تم الحصول عليها عند معدل حمل عضوي (RLR) مقدارة (COD)، المتطلب الحرورة تم الحرول عليها عند معدل حمل عضوي (RLR) مقداره وقتره مكوث هيدروليكي مقدارها راله تم الحصول عليها عند معدل حمل عضوي (RDS) مقداره (COD)، المتطلب الحيوي مكوث هيدروليكي مقدارها رائله تم الحصول عليها عند معدل حمل عضوي (RLR) مقداره (COD)، المتطلب الحيوي مكوث هيدروليكي مقدارها رائله تم الحصول عليها عند معدل حمل عضوي (RDS) مقداره (COD)، المتطلب الحيوي مكوث هيدروليكي مقدارها رائله الذائبة الكلية (ZDS) والمواد ألصليه العالقة الكلية الكري (RDS)، المتطلب الحيوي مكوث هيدروليكي مقدارها رالمابه الذائبة الكلية (ZDS) والمواد ألصليه العالقة الكلية (ZDS)، أستبة % 80، % مكوث هيدروليكي مقدار ألصليه الذائبة الكلية (ZDS) والمواد ألصليه العالقة الكلية (ZDS))، المتطلب الحيوي مكوث هيدروليكي مقداد ألصليه الذائبة الكلية (ZDS) والمواد ألصليه العالقة الكلية (ZDS)، ألم

1 Introduction

The dairy industry, like most other agro-industries, generates strong wastewaters characterized by high biological oxygen demand (BOD) and chemical oxygen demand (COD) concentrations reflecting their high organic content^[1]. Dairy waste effluents are concentrated in nature, and the main contributors of organic load to these effluents are carbohydrates, proteins and fats originating from the milk^[2]. Dairy wastewater is invariably high in nutrients (i.e. nitrogen, phosphorus and potassium) and organic material (e.g. oils and fat, dissolved lactic acid, etc.) and consequently has a high biological oxygen demand (BOD). Furthermore, dairy-processing effluent also has high concentrations of dissolved salts (total dissolved solids, TDS). The use of acid and alkaline cleaners and sanitizers in the dairy industry additionally influences wastewater characteristics and typically results in a highly variable pH^[3]. According to EPA Feedlots Point Source Category Study (EPA, 1999), dairy farm wastewater has average chemical oxygen demand (COD) concentrations of 4997 mg/L and biochemical oxygen demand (BOD₅) of 1003 mg/L. The COD concentration varies in the range of 2000- 7000 mg/L depending on wastewater management, climate, operation conditions, and types of flushing. The high COD concentration is due to milk waste (produced by washing milking equipment), detergent, manure, and waste feeds combined in the washing or flushing of holding pens and exit alleys^[4]. According to Demirel et al., (2005) 0.7–1.7 m^{3} /ton of milk wastewater generates a BOD₅ concentration of 500–1500 mg/L^[5].

Environmental problems associated with animal manure and wastewater are the quality degradation parameters affecting surface water (e.g., lakes, streams, rivers, and reservoirs) and groundwater, adverse effects on estuarine water quality and resources in coastal areas, and effects on soil and air quality^[6]. A large number of treatment techniques practiced on dairy farm wastewater and manure management were transferred directly from the municipal wastewater treatment field that may not be appropriate for the application in dairy wastewater management systems. The application of conventional methods: aerated lagoons, activated sludge processes, trickling, and rotating biological contactors on dairy wastewater proves to be difficult and complex processes, which also consumes a great deal of energy at low efficiency rates. Therefore, a treatment/reuse system for dairy wastewater is needed to be developed as a more appropriate one for land-limited conditions, i.e., island applications^[6].

Anaerobic digestion (AD) is among the oldest processes used for the stabilization of solids and biosolids^[7]. Both European community and U.S. consider the anaerobic treatment as the most promising approach for future in sustainable development^[8]. Based on the principle of separating different flows of domestic, anaerobic methods for dairy wastewater treatment have currently become the focus of a great deal of researches attention ^[9, 10]. Several factors make anaerobic treatment a good choice for the treatment of dairy wastewater, high

organic concentrations, the low energy requirements for anaerobic processes, reduce sludge production, and the generation of methane gas^[11]. To this effect, anaerobic digestion offers a unique treatment option to the dairy industry. Not only does anaerobic digestion reduce the COD of the effluent, but little microbial biomass is produced. The biggest advantage is energy recovery in the form of methane gas and up to 95% of the organic matter can be converted into biogas^[10], also no oxygen is required in anaerobic digestion so COD is converted to methane^[2]. The anaerobic digestion of food waste can reduce its volume, generate fuel biogas containing methane and produce solid organic residue that can be used as soil conditioner or fertilizer^[4]. There are many kinds of anaerobic processes, one of them is the anaerobic contact process, which depends on a suspended growth technique with recycling (not completely mixed). The biomass is separated and returned to the reactor so the SRT is longer than the HRT^[5]. In the present study, anaerobic sludge was used as a source for anaerobic microorganisms. This sludge is the biomass waste generated from the regular biological activities of municipal wastewater treatment plants. The volume of this sludge is being increased with the increasing of the treated municipal wastewater. This waste material seems to be a promising way of turning it into a useful resource of heterogeneous microorganisms, like bacteria, fungi, yeast and protozoa^[12].

2. Materials and methods

2.1 Dairy wastewater

The dairy wastewater used in this study was collected from a factory affiliated to the College of Agriculture at Baghdad University. The factory suffers a default in the treatment of its wastes from the production of cheese, cream, ice-cream, yoghurt and pasteurized milk. The dairy wastewater represents the accumulation of whey, factory spills and washwater from the cleaning cycles. After samples collection, the wastewater was transferred immediately to the laboratory and stored at 4 °C until it was tested. The average characteristics of the dairy effluent were measured at University of Al-Mustansiriya/College of Engineering/Sanitary Engineering laboratory and listed in table 1.

Parameter	рН	COD	BOD ₅	TSS	TDS	VSS	N	Р
		mg/L	mg/L	mg/L	mg/L	mg/L	mg/L	mg/L
Value	5	1500	900	3750	850	580	84	12

Table 1 Average Dairy Effluent Characteristics

2.2 Microorganism and growth conditions

The anaerobic sludge used in the present study was collected from the sewage sludge collection system of Al-Rustamiyah sewage treatment plant in Baghdad city. The sludge was taken from the drying beds, the volume of sludge produced is about 7500 m³ every 20 days. The sludge is collected from about 20 cm depth of drying bed surface where anaerobic conditions are predominate. The observation of methane gas bubbles during the collection of the sludge proved this fact. To identify species of microorganisms present in anaerobic sludge, the sludge was serially diluted with distilled water. The microorganisms found in the sludge were heterogeneous as listed in table 2 and consists mainly of anaerobic bacteria, yeast, fungi and protozoa according to the ASTM biochemical tests ^[13]. Figures 1 and 2 show the appearance of microorganisms in the tested sludge. Concentration of microorganisms expressed by organic volatile solid (V.S) in the anaerobic sludge was measured to be 0.135×10^6 mg/L. These tests were conducted at the laboratories of the Ministry of Environment, Environmental engineering department/Al-Mustansiriya University and College of Science/Baghdad University.



Fig. 1 Petri dish of different nutrients agar where microorganisms cultivate



Fig. 1 Petri dish of different nutrients agar where microorganisms cultivate



Fig. 2 Microorganism appearance in light microscope.




Fig. 2 Microorganism appearance in light microscope.

Bacteria	(CFU/ml)
Aeromonas sp.	2.22×10 ⁵
E-coli	4.3×10 ⁵
Pseudomonas aerginrsa	7.04×10 ⁵
Klebsiella species	2.1×10 ⁵
Clostridium	3.7×10 ⁵
Staphylococcus sp.	2.1×10 ⁵
Streptococcus sp.	4.9×10 ⁵
Salmonella sp.	1.9×10 ⁵
Shiglla dysentery	4.1×10 ⁵
Fungi	(CFU/ml)
Penicillium sp.	5×10 ⁴
Yeast	(CFU/ml)
Candida albicans	2.1×10 ⁴
Protozoa	(CFU/ml)
Entamoeba species	1.5×10^{3}
Giardia lambihia	6.5×10 ⁵

Table 2 Identified species of microorganisms in the sludge

2.3 Experimental Procedures

A stainless steel cylindrical reactor was designed and constructed with dimensions of 600 mm in height and 350mm inner daimeter, supplied with a mixer and heater. It was connected to a storage tank and effluent tank (for sludge recycling). A schematic representation of the experimental equipment is shown in Fig.3. The laboratory unit is depicted in Fig.4. The reactor was partially filled with waste up to two third of its volume. The volume of the liquid microbial culture inoculated into the reactor was 100 ml and seeded with a nutrient medium of 2000 mg/L NaCH₃COO as the sole carbon source, 500 mg/L

 $\rm NH_4NO_3,~500~mg/L~KH_2PO_4,~200~mg/L~CaCl_2$ and 200 mg/L MgSO_4 for microorganisms growth $^{[14]}.$

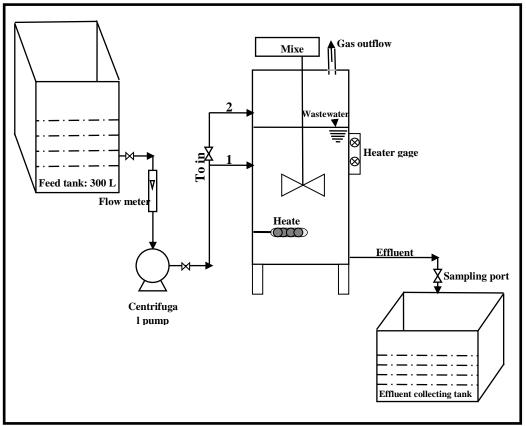


Fig. 3 Schematic diagram of the anaerobic reactor



Fig. 4 The basic connection of the anaerobic contact system

Anaerobic digestion has a small pH tolerance range of 6.7 to 7.4 with optimum operation at pH 7. So, pH was adjusted with the range of 7 for all experiments by adding 0.1N HNO₃ and 0.1N NaOH for acidic and basic pH respectively ^[5] and the reactor was operated for two weeks.

3. Mathematical description

Most anaerobic systems are designed to retain the waste for a fixed number of hours. The number of hours that the materials stays in the tank is called the hydraulic retention time (HRT, h). The hydraulic retention time is important since it establishes the quantity of time available for bacterial growth and subsequent conversion of the organic material to gas ^[5]:

$$HRT = \frac{V}{Q}$$
(1)

where V is the volume of treated wastewater, m^3 and Q is the flow rate, m^3/h .

The solids retention time (SRT, days) is the most important factor controlling the digester stability. Although the calculation of the solids retention time is often improperly stated, it is the quantity of solids maintained in the digester divided by the quantity of solids wasted each day:

$$SRT = \left(\frac{\mu_m S_e}{K_s + S_e} - K_d\right)^{-1}$$
(2)

where μ_m (g/g.d) is the maximum specific growth rate of the microorganisms that is related to maximum specific substrate utilization rate, S_e is effluent soluble COD (mg/L), K_s is the half velocity constant (mg/L) and K_d is the decay coefficient (g/g.day). For anaerobic digestion process, the optimum operating values of μ_m , K_s and K_d are 0.35 g/g.d, 160 mg/L and 0.02 g/g.day respectively ^[7].

At a low SRT sufficient time is not available for the bacteria to grow and replace the bacteria lost in the effluent. If the rate of bacterial loss exceeds the rate of bacteria growth, "wash-out" occurs. The SRT at which "wash-out" begins to occur is the "critical SRT". The goal of process engineers over the past twenty years has been to develop anaerobic processes that retain biomass in a variety of forms such that the SRT can be increased while the HRT is decreased. The goal has been to retain, rather than waste the biocatalyst (bacterial consortia) responsible for the anaerobic process. As a result of this effort, digester volume decreased. A measure of the success of biomass retention is the SRT/HRT ratio. In conventional digesters, the ratio is 1.0. Effective retention systems will have SRT/HRT ratios exceeding 3.0. At an SRT/HRT ratio of 3.0 the digester will be 1/3 the size of a conventional digester ^[5].

Neither the hydraulic retention time (HRT), nor the solids retention time (SRT) play the full effects of the impact that the influent waste concentration has on the anaerobic digester. A more appropriate measure of the waste on the digester's size and performance is the organic loading (OLR, kg/m³.d) ^[5]:

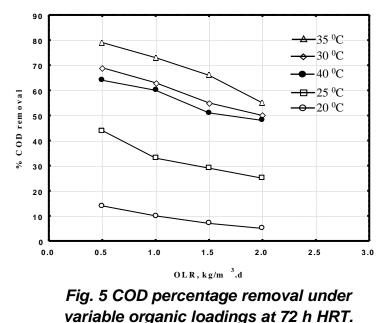
$$OLR = \frac{Q \times S}{V}$$
(3)

where S is the influent COD, mg/L.

4. Results and Discussion

4.1 Effects of Temperature

The dairy wastewater treatment experiments are carried out in the temperature range of 20-40 °C in the thermostatic reactor. According to temperature, microorganisms are classified into three classes. Psychrophilic (0-20 °C), Mesosphilic (10-40 °C), and thermophilic $(40-75^{\circ}C)^{[15, 16]}$. The removal efficiency for varied temperatures at varying organic loading rate and hydraulic retention time of 72 h are shown in Figs. 5, 6, 7 and 8. The percentage COD, BOD, TDS, and TSS have been observed to be minimum at 20°C. However, the results show that, the maximum removal efficiency was achieved at temperature $35^{\circ}C$. The temperature $40^{\circ}C$ is closer to the lower range of the thermophilic zone, that is why the percentage removal of all parameters have been observed to be much lesser than that of $35^{\circ}C$ temperature. This agrees with Dawood et al., (2011) which studied the anaerobic treatment of synthetic milk wastewater at temperature ranges 15-55 °C. They found that, maximum COD reduction has been observed at $35^{\circ}C^{[17]}$.



4.2 Effects of organic loading rate (OLR) and hydraulic retention time (HRT)

The change in the hydraulic retention time has a significant effect on the removal efficiency curves. Figs. 9, 10, 11 and 12 show the removal efficiency curves at different OLR; 0.5, 1, 1.5, and 2 kg/m³.d, and different hydraulic retention times; 18, 24, 48, and 72 h at 35°C. These figures show that, as the HRT increases the removal efficiency of COD, BOD, TDS, and TSS respectively increased. The higher the HRT, the greater the removal efficiency. However; it is clear that increasing HRT increases the residence time of the dairy waste. Similar findings have been obtained by Mohan et al., (2009)^[18], Najafpour et al.,

(2006)^[19] Rajinkanth etal., (2010)^[20] and Cooper and Aknison^[21], Lettinga and Nelson^[22] and Balasuriya ^[23] they classified that, the optimum reduction of BOD and COD occurred between 8-12 hours for the same ranges of organic loading rate as in this study.

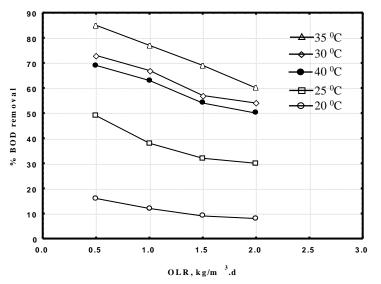


Fig. 6 BOD percentage removal under variable organic loadings at 72 h HRT

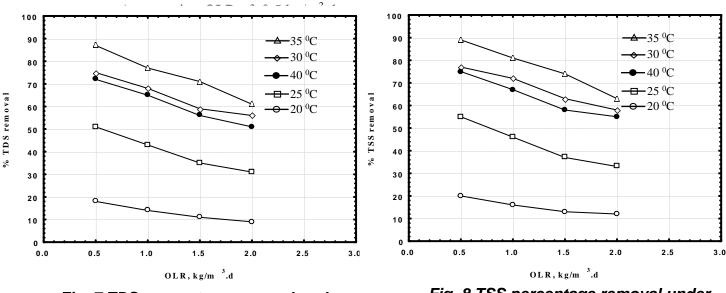


Fig. 7 TDS percentage removal under variable organic loadings at 72h HRT

Fig. 8 TSS percentage removal under variable organic loadings at 72h HRT

Srinivasan et al., (2009) modified a diphasic digester to treat dairy waste water, they conclude that, diphasic digester can be used for removing COD up to 75% and the rest can be removed in the down stream aerobic systems, more effectively and economically ^[24,25].

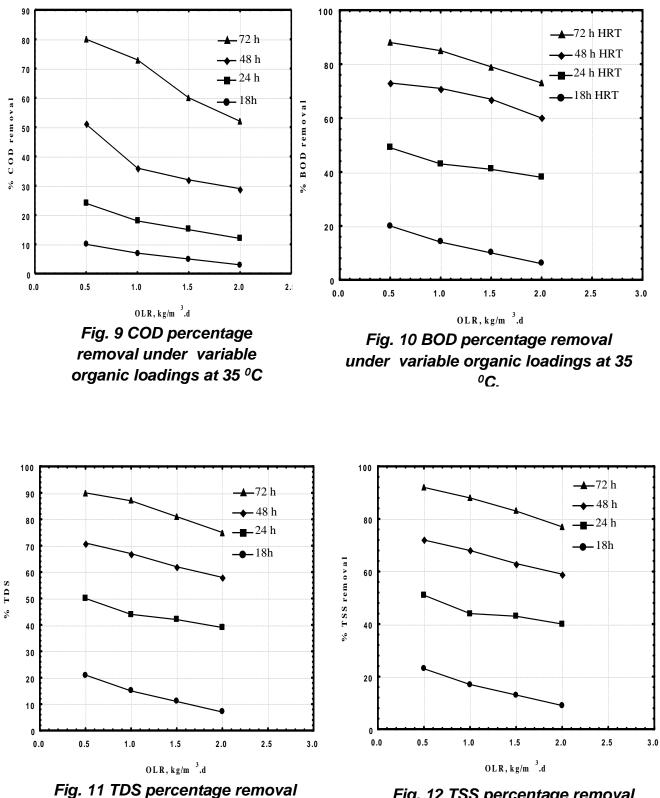


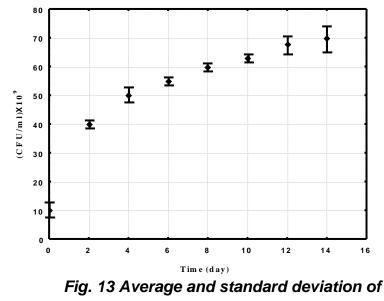
Fig. 12 TSS percentage removal under variable organic loadings at 35°C.

under variable organic loadings

at 35 °C.

4.3 Microorganisms growth and design parameters of anaerobic reactor

Measurement of optical density as an indication of cell number was achieved during the experiments. Figure 13 shows the results of three replicated experiments. The average standard deviations was found to be 12.3% of the mean biomass. A rapid increase in the cell number occurred in the first 8 days up to 60×10^9 CFU/ml combined with rapid decreasing in COD, BOD, TDS, and TSS concentrations. This was followed by a slight increase in cell numbers over the remaining period of the experiment due to the decrease in substrate concentrations. This agrees with the observation for biological treatment of dairy wastewater in an upflow anaerobic sludge-fixed film bioreactor achieved by Najafpour et al., (2008)^[19]. The solid retention time, SRT is determined from Eq.2 to be 3.50 days, this means that, the SRT/HRT ranged from 1.2-4.7 for a HRT of 18 to 72h respectively. This improves the suitability of the reactor for treating the influent concentrations. In addition, concentration of microorganisms expressed by organic volatile solids (V.S) in the anaerobic sludge used in the present study measured before in the experimental work was 0.135×10^6 mg/L. This value is highly more than the concentration in the aerobic sludge which normally does not exceed 5000 mg/L^[26, 27]. The anaerobic microorganisms could resist and live both in anaerobic and aerobic conditions and thus grow in highly concentrations of COD, BOD, TDS and TSS in the treated wastewater which explains the high removal efficiency^[7].



three replications of cell number.

5. Conclusions

Anaerobic treatment using sludge wastes as a source for heterogeneous microorganisms seems to be a promising way to be used in the reduction of organic pollutants discharged from different industrial sources such as dairy wastewater. Significant COD, BOD, TDS, and TSS reduction at variable organic loadings, variable temperature and hydraulic retention time for dairy wastewater have been found. Experimental results show that, concentrations reduction of COD, BOD, TDS, TSS increases with time period for all the cases considered in this study. As the organic loading rate increases, the percentage reduction for all parameters studied decreased. This phenomenon has been observed in the temperature ranges, 20-40 °C. The maximum removal efficiency has been observed at 35°C, 0.5 kg/m³.d OLR and HRT of 72 h. This indicates that mesophilic microorganism work effectively at this range of temperature. Also, as the hydraulic retention time increased from 18-72 h, the detention time for treatment increased and as a result the removal efficiency increased to 80%, 88%, 90%, and 93% for COD, BOD, TDS and TSS respectively. Therefore it's concluded that dairy wastewater and similar industries may be treated efficiently using microorganisms derived from anaerobic wasted sewage sludge.

Nomenclature

BOD	Biochemical oxygen demand, mg/L
COD	Chemical oxygen demand, mg/L
CFU	Colony Forming Unit
Ν	Nitrogen, mg/L
Р	Phosphorus, mg/L
TSS	Total suspended solid, mg/L
TDS	Total dissolved solid, mg/L
VSS	Volatile suspended solid, mg/L

Reference

[1]T. J. Casey, Unit Treatment in Water and Wastewater Engineering, Wiley series in Water Resource engineering, 1996.

[2]R. L. Drost, Theory and Practice In Waste Water Treatment, copyright by John ND Wiely,1997.

[3]N. L. Nemerow, Industrial Water Pollution, Origin, Characteristics and Treatment, Addeson Wesly publishing company,1978.

[4]J.Yuan, H. Zang, O. Stabnikova and J.H. Tay, Remove Of Ammonia in Modified Two-Phase Food Waste A/D System, Waste Management and Research, Vol.21, No.6, pp. 527-534, 2003.

[5]B. Demirel, O. Yenigun and T.T. Onay, Anaerobic treatment of dairy wastewaters: A review, Process Biochemistry, Vol. 40, No. 3, pp. 2583-2595, 2005.

[6]M. Fergala, The Anaerobic Treatment of Complex Wastewater, Ph.D. Thesis. Van Hall Institute, Groningen, The Netherlands, 1995.

[7]Metcalf and Eddy, Wastewater and Engineering, Treatment and Reuse, McGraw-Hill, 4th eddition pp.987-001, 2003.

[8]A. Saddoud, I. Hassairi and S. Sayadi, Anaerobic membrane reactor with phase separation for the treatment of cheese whey, Bioresource Technology, Vol. 98, No.8 pp. 2102-2108, 2007.

[9]J.Q. Yan, K.V. Lo and P.H. Liao, Anaerobic digestion of cheese whey using an upflow anaerobic sludge blanket reactor: III. Sludge and substrate profiles, Biomass, Vol. 21, pp. 257-271, 1990.

[10]J. Rajesh Banu, S. Kaliappan and D. Ick-Tae Yeom, Two-Stage Anaerobic Treatment of Dairy Wastewater Using HUASB with PUF and PVC as a Carrier . Biotechnology and Bioprocess Engineering, Vol. 12, pp. 257-264, 2007.

[11]D. Bol Zonella, P. Pavan, P. Battistoni and F. Cecchi, Anaerobic Co-Digestion Of Sludge With Other Organic Wastes and Phosphorus Reclamation In Wastewater Treatment Plants for Biological Nutrients Removal, Water Science and Technology, Vol. 53, No.12, pp.177-186, 2005.

[12]Z. Aksu, and D. Akpinar, Modeling of simultaneous biosorption of phenol and nickel (II) onto dried activated sludge, Sep. Pur. Technol., Vol.21, pp. 87-99, 2001.

[13]ASTM, American Society for Testing and Materials, Water and Environmental Technology, Philadelphia, Vol. 11, 1994.

[14]D. Tilaki, and R. Ali, Study on removal of cadmium from water environment by adsorption on GAC, BAC and biofilter, Env. Health Eng. Department, Faculty of Health, Mazandaran University of Medical Science, Vol. 35, No. 7, pp. 35-39, 2003.

[15]J. Mark Hammer, Water and wastewater technology, published by John Wiley and Sons, New York, USA, 1977.

[16]P. Wilson, Anaerobic Treatment of Agriculturel Residues and Wastewater: Application of High-Rate Reactor, Ph.D. thesis, Department of Biotechnology, Land University, 2004.

[17] A. T. Dawood, A. Kumar and S. S. Sambi, Study of Anaerobic Treatment of Synthetic Milk Wastewater under Variable Experimental Conditions, International journal of Environmental Scince and Development, Vol. 2, pp. 17-23, 2011.

[18]S. V. Mohan, V. L. Babu and Sarma P. N., Anaerobic biohydrogen production from dairy wastewater treatment in sequencing batch reactor (AnSBR): Effect of organic loading rate, Enzyme and Microbial Technology Vol. 41, pp. 506–515, 2007.

[19]G.D. Najafpour, B.A. Hashemiyeh, M. Asadi and M.B. Ghasemi, Biological Treatment of Dairy Wastewater in an Upflow Anaerobic Sludge-Fixed Film Bioreactor, American-Eurasian J. Agric. & Environ. Sci., Vol. 4, No. 2, pp. 251-257, 2008.

[20]R. Rajagopal, Indu Mehrotra .Pradeep Kumar and Michel Torijoc, Evaluation Of Hybrid Upflow Anaerobic Sludge Filter Bed Reactor .Effect of the Proportion of Packing Medium on Performance, Water Science and Technology, Vol. 61, No. 6, pp.1441-1450, 2010.

[21]P.F. Cooper and B. Akinson, Biological Fluidized Bed Treatment of Water and Wastewater, Publisher Chichester, 1981.

[22]G. Lettinga and V. Nelsen, Anaerobic Baffled Reactor, <u>www.fao.org</u>, 2004.

[23]B.L. Balasurija, Anaerobic Stationary Fixed Film Treatment, <u>www.cepis.ops.oms.org</u>, 2003.

[24]G. Srinivasan, R. Subramaniam and V. N. Kumar, A Study on Dairy Wastewater Using Fixed-Film Fixed Bed Anaerobic Diphasic Digester, American-Eurasian Journal of Scientific Research, Vol. 4, No. 2, pp. 89-92, 2009.

[25]L. Palmowski, K. Simons and R. Brooks, Ultrasonic Treatment To Improve Anaerobic Digestion Of Dairy Waste Stream ,Water Science And Technology, Vol.53, No.8, pp. 281-288, 2006.

[26]A. Dennis and P.E. Burke, Dairy Waste Handbook and Environmental Energy Company, June 2001.

[27]R.E. Speece, Anaerobic Biotechnology for Industrial Wastewater, Archae Press, Nashville TN, 1996.