

https://doi.org/10.31272/jeasd.26.5.4

EVALUATION OF NITRIFICATION PROCESS IN CONSTRUCTED WETLANDS: A REVIEW ON NOVEL BIOLOGICAL NITROGEN REMOVAL PROCESSES

Yasir T. Hameed¹

yasir17talib@uomustansiriyah.edu.iq

Narmeen A. Abdalgadir¹

narmeen.aljaaf@uomustansiriyah.edu.iq

Hala H. Nussrat¹ hala.husham@uomustansiriyah.edu.iq

*Khaled M. Shahot²

kmshahot@elmergib.edu.ly

1) Environmental Engineering Department, College of Engineering, Mustansiriyah University, Baghdad, Iraq. 2) Department of Civil Engineering, Faculty of Engineering, Almergib University, Khoms-Libya.

Received 19/05/2022

÷

Accepted in revised form 25/08/2022

Published 01/09/2022

Abstract: Constructed wetlands attracted the attention of researchers as a sustainable, economic and efficient wastewater treatment technique. Many papers showed the efficient performance of constructed wetlands to treat municipal, industrial, livestock, petroleum and other types of wastewater, effectively removing organic matters, phosphate, nitrogen and contaminants of emerging concern such as pharmaceuticals and antibiotics. There have been numerous reviews in the literature that studied nitrogen removal in constructed wetlands from different perspectives. However, the majority are concerned about the conventional nitrification process. It is worth mentioning that some biological nitrogen pathways other than the conventional nitrification process were implemented in constructed wetlands efficiently such as partial nitrification and denitrification, simultaneous nitrification and denitrification, anaerobic ammonium oxidation and completely autotrophic nitrogen removal over nitrite which have been reviewed in this study. The outcomes of this study showed that anaerobic ammonium oxidation is the most common pathway applied in constructed wetlands. Moreover, this review showed that the efficient performance of these novel pathways is constrained by the difficulty of controlling the operating parameters such as dissolved oxygen, temperature and pH.

Keywords: *Constructed wetlands; nitrification; ammonia;* total nitrogen.

1. Introduction

Historically. conventional centralized wastewater treatment facilities have been utilized successfully in urban areas. However, many economic and technical issues constrained the widespread implementation of these conventional in rural processes areas. Consequently, easily designed and operated alternatives with relatively low cost were the main concerns for researchers [1, 2]. Constructed wetlands are one of the suggested alternatives, especially in areas with relatively low land costs. Moreover, easy operation and maintenance of constructed wetlands do not require skilled labor. Furthermore, wetlands as a treatment process could be used alone or in combination with another treatment process [3].

Natural wetlands are terrestrial and aquatic ecosystems' interface, creating an ecosystem where a sophisticated ecological process occurs due to the interaction between soils, vegetation and soils [4, 5]. Constructed wetlands are designed to simulate the natural wetlands ability

*Corresponding Author: kmshahot@elmergib.edu.ly



to treat wastewater [6]. The main components of these treatment units are the substrate (media), microorganisms, plants and water. The treatment process is accomplished by interacting with various physical, chemical and biological mechanisms to enhance the water quality[1] and remove a broad spectrum of contaminants such as nutrients, organic matter, pharmaceuticals, trace metals and pathogens [7].

Constructed wetlands have been used efficiently to treat a broad spectrum of wastewater such as food industry waste [8], pharmaceutical [9], saline wastewater [10], sulfur [11] hospital wastewater [12], industrial wastewater [12], agricultural runoff [13], petroleum refinery [14, 15], tannery wastewater [15], antibiotic [16], hydroponics [17] dye wastewater [18] olive mill wastewater [19] agro industry [20] high load wastewater [21], swine wastewater [22] livestock wastewater [23] textile wastewater [24], heavy metals [25], fertilizer manufacturing [26].

There have been many studies concerned with the performance of wetlands as wastewater nitrogen removal techniques. These studies were discussed in numerous review papers focused on specific issues related to the nitrogen removal process in wetlands. Vymazal and Kröpfelová [27] evaluated the performance of subsurface horizontal flow wetlands to remove different nitrogen compounds from different types of wastewater. Another review was conducted by Lee [28] to discuss the general concepts of the nitrogen removal process in wetlands and the factors affecting this process. The optimization of wetlands configuration and operation process in addition to the concepts of nitrogen removal mechanisms were discussed and analyzed by Zhuang [29]. The concepts of biological nitrogen removal in addition to the operating parameters of wetlands were reviewed by Saeed and sun [30]. Hybrid constructed wetlands and their

performance in removing nitrogen compounds were studied by Vymazal [31]. Another review by Wu [32] highlighted the configuration of wetlands, expanded design and combinations with other techniques to improve nitrogen removal and organics from wastewater. The denitrification process in constructed wetlands using plant carbon source was reviewed by Hang [33]. The impact of oxygen and organic load on intensified constructed wetlands was reviewed by Ilyas and Masih [34]. Tang [35] discussed the microbial coupling mechanism for the removal of nitrogen. Martínez-Espinosa, Sauvage [36] conducted a meta-analysis to figure out the significant issues that attracted the attention of the researchers on the topic of nitrogen removal in wetlands. Rampuria, Kulshreshtha [37] reviewed the metabolic requirements of various species of microorganisms that participating in nitrogen removal routes.

The aforementioned study did not focus on novel nitrogen removal pathways. Therefore, the main objective of this review is to summarize the research articles investigating the possibility of applying and controlling novel nitrogen removal pathways in constructed wetlands.

2. Types of Constructed Wetlands

Generally, three main types of constructed wetlands are known, free water surface, horizontal subsurface flow and vertical subsurface flow constructed wetlands. However, some emerging modifications were investigated [38-40]. Moreover, artificial aeration and effluent recirculation might reduce footprint or conduct nitrification and denitrification [41, 42].

2.1. Free Water Surface Constructed Wetlands

In this kind of constructed wetlands, the water flows horizontally above ground. Depending on the plants' species, this type of wetland could be subdivided into free-floating plants constructed wetlands Figure 1 (with a depth of 50 -100 cm in which aerobic, facultative and anaerobic zones occur, and plants roots act as a supporting media for the biofilm) and emergent plants constructed wetlands Figure 2 (a minimum of 20 -30 cm of soil must be available to support the plants' roots, the superior layer of the soil in addition to the submerged portion of the stems and leaves act as biofilm supporting media)

The low pollutants removal efficiency per unit volume for this type of constructed wetland imposes a high footprint, consequently high construction cost. Moreover, the free surface of polluted water encourages the insects to dominate and cause odors. However, these disadvantages are compensated by simple design, maintenance and operation. [43, 44]

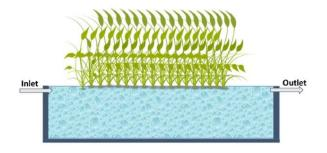


Figure 1. Free floating plants constructed wetlands [45]

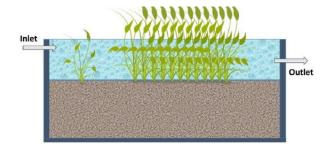


Figure 2. Emergent plants constructed wetlands [45].

a. Horizontal subsurface flow constructed wetlands

In this type of wetlands, the water flows in the bed horizontally as shown in Figure 3. Therefore,

the required land area could be estimated as 5-10 m^3/PE . Usually aerobic and anaerobic processes occur in this type of wetlands. The aerobic process occurs near the plants' roots where oxygen production is expected [44, 45].




Figure 3. Horizontal subsurface flow constructed wetlands [45]

b. Vertical subsurface flow constructed wetland

In this type, the water is applied from the top and drained from the bottom Figure 4. Mainly, the aerobic condition occurs throughout the media presenting better removal efficiencies of pollutants; in addition, the required area is small $(1 - 3 \text{ m}^2/\text{PE})$. On the other hand, it requires more maintenance compared to the horizontal flow type [44, 45].

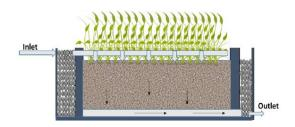


Figure 4. Vertical subsurface flow constructed wetlands [45]

3. Media of Constructed Wetlands

The media is a vital parameter in the design and operation of constructed wetlands. Water hydraulics in wetlands depends mainly on media characteristics. Moreover, the particle size (which determines the surface area) is another critical parameter, basically, the larger the surface area the more biomass grows. Furthermore, media sorption can play the main role in absorbing some pollutants such as phosphorous [1, 46].

Various materials have been used as wetlands media; however, the most common are silt, sand and gravel. Other alternative natural materials have been used successfully such as limestone, zeolite and dolomite [45, 47], biochar [48], steel slag aggregate [49], calcium-rich attapulgite [50], mine waste [51], drinking water treatment sludge [52], oyster shell [53] manganese oxide [54], construction waste [55], wood chip [56]. Mixtures of certain materials were used successfully to remove specific pollutants such as the mixture of sand and dolomite to remove phosphate[1].

4. Common Plants in Constructed Wetlands

Plants are considered the main parameter affecting the treatment performance of a wetland. They contribute to a variety of treatment processes, in addition, to directly uptake nutrients and heavy metals [57]. Floating, emergent and submerged plants are used frequently in constructed wetlands. *Macrophytes* are the most common plants, more than 150 species were examined in constructed wetlands. However, a limited number of species are used in reality.

Plants play a significant role in removing nitrogen and phosphorous, their contribution is expected to range from (15 - 80%) and (24 - 80%) for nitrogen and phosphorous respectively, however, less than the expected removal was also reported in some studies. In addition, the uptake capacity of a certain plant species differs based on many factors such as retention time, climate,

wastewater characteristics, loading rate,....etc. [1].

In cold climates, the designer should select certain species of plants that show high tolerance to low temperatures. Moreover, some species can help keep an appropriate level of performance in cold climates by insulating the water in cold environments and preventing falling snow [58].

5. Operation Parameters of Wetlands

Three main operation parameters should be controlled and optimized to efficiently operate wetlands, water depth, retention time, hydraulic load and wastewater feeding mode.

Water depth is vital in determining the plant species that would grow. Moreover, it affects the dissolved oxygen level and the chemical reactions. Finally, water depth directly affects the contribution of the various metabolic processes [59].

On the other hand, the hydraulic loading rate plays a significant role in the performance of wetlands. A high hydraulic loading rate stimulates the water to pass fast through the media, consequently, reducing the hydraulic retention time. Basically, the longer the retention time, the higher the removal efficiency and many studies showed a direct effect between the retention time and the removal efficiency. However, this effect varies from one wetland to another according to the plant species and ambient temperature [59, 60].

Feeding mode is another crucial operation parameter directly related to the oxidation process. Continuous, intermittent and batch are the common feeding mode in wetlands. Generally, less oxidation opportunity coincides with continuous feeding mode leading to a significant deterioration in removal efficiency. Many studies revealed that batch mode operation results in a noticeable improvement in contaminants removal efficiency compared to continuous flow. Moreover, other studies proved the intermittent operation mode's superiority over the continuous flow mode [59, 60].

6. The Removal Efficiency of Pollutants in Constructed Wetlands

Constructed wetlands showed a high level of organic matter removal, more than 50 and 70 % removal for COD and BOD respectively were accomplished in most constructed wetlands. However, the relatively long hydraulic retention time (HRT) required to achieve this removal (around 24 h) is a significant concern regarding the feasibility of constructed wetlands. Therefore, many modifications were suggested to enhance the performance and reduce the HRT, Introducing artificial aeration and modifications in the wetlands configuration reduced the HRT to around 12 h [61].

On the other hand, ammonia removal in constructed wetlands varies (within a wide range of 20 -99%) depending on the wastewater characteristics namely carbon/nitrogen ratio and operating conditions such as HRT and wastewater feeding mode. Moreover, the high growth rate of heterotrophic bacteria compared to ammonia oxidizing bacteria may result in the domination of heterotrophic bacteria in the biofilm community preventing the ammonia oxidizing bacteria from conducting the nitrification process, consequently, low nitrogen removal occurs [43, 61].

A wide range of removal efficiencies was reported regarding phosphorous removal (6-99)% depending on the design, loading rate and environmental conditions. The major mechanism in phosphorous removal is the plant uptake process which requires a relatively long contact time. However, low removal efficiencies of phosphate (40 -60%) are common in constructed wetlands treating domestic wastewater [43, 62].

Other contaminants such as surfactants, pesticides and herbicides have been removed fairly in constructed wetlands [61].

Oxygen supply plays a vital role in the treatment process. Oxygen in constructed wetlands is supplied mainly as a product of the photosynthesis process (oxygen that can be released from plant roots and leaves) or by atmospheric re-aeration [63].

7. Disadvantages of Constructed Wetlands

Many advantages are known for constructed wetlands, such as low operation cost, suitable for various types of wastewater, can remove organic materials and nutrients, various materials could be used as wetland media and being a decentralized wastewater treatment process, it could be used for small communities.

Despite of the aforementioned advantages, numerous disadvantages were reported for the constructed wetlands such as the relatively long HRT required for the treatment. Moreover, the high growth rate of planted species implies a necessity for the harvesting process which increases the operation cost. Moreover, different plant species have different abilities to remove pollutants. Consequently, limited species could be planted and not all pollutants are expected to be removed. Furthermore, treatment efficiency depends mainly on the climate, in summer the performance of many species improves leading to an enhancement of the treatment process [45].

8. Biological Nitrogen Removal Pathways

Unconventional nitrogen removal processes have been applied in various treatment processes. However, their application was limited due to a lack of knowledge about optimum operation conditions and environmental parameters. In addition, the interaction of many environmental parameters and treatment techniques in constructed wetlands complicated the consistent application of these unconventional methods. However, some attempts were highlighted in Table 1.

8.1. Simultaneous Nitrification and Denitrification

In this process, nitrification and denitrification coincide in the reactor. The oxygen concentration gradient in activated sludge floc or biofilm is the reason behind this phenomenon, while the surface layer of bacteria can get the required oxygen, the inner layer finds itself in a limited oxygen situation, consequently, the nitrifying bacteria flourish on the surface layer and the denitrifying bacteria dominate the inner layer [29]. The advantage of this process is that nitrification denitrification and occur simultaneously and in the same tank, which implies omitting the denitrification tank. Moreover, this process works efficiently even with low C/N wastewater implies saving the cost of external carbon source [64]

8.2. Shortcut Nitrification and Denitrification

In contrast to the conventional nitrification process, the shortcut (partial) nitrificationdenitrification process does not comprise the full oxidation of ammonia. Oxidation process of ammonia is stopped at nitrite due to the limiting oxygen situation, and nitrite is reduced to nitrogen gas. This process saves 25% of oxygen requirement and around 40% of organic requirements [30, 65].

8.3. Anaerobic Ammonium Oxidation (ANAMMOX)

In this novel process, ammonia is directly oxidized to nitrogen by nitrite by means of the planctomycete group under an anaerobic environment. This process requires less oxygen and energy and does not rely on external carbon.. This process is relatively sensitive and dependent on numerous parameters such as the ratio of ammonium to nitrite (should be 1.32), the low growth rate of this kind of bacteria (0.04 -0.06 /day) and low biomass yield (0.11- 0.13 g VSS/ g NH4)[28, 30].

Anaerobic ammonium oxidation is a very sensitive process, and a high concentration of certain substrates (such as ammonium, sulfide and nitrite) can hinder the process. The ANAMMOX process is optimized at a pH range of 6.7 - 8.3 and a temperature range of 30 - 37 °C [30, 37].

8.4. Completely Autotrophic Nitrogen Removal Over Nitrite (CANON)

Simultaneous anammox and partial nitrification processes stimulate nitrogen removal in one reactor in a process known as CANON. The coexistence of these two processes could be established by controlling the oxygen concentration [30, 35]. Since it is an entirely autotrophic process, no external carbon source is needed. Moreover, it requires less oxygen (63% less than the conventional nitrification process), these two aforementioned advantages promise feasibility cost saving [64].

Biological Nitrogen removal process	Water used in the experiments	Scale of the experiments	Flow rate, HRT or HLR	Horizontal or vertical flow	Feed type (intermittent, continuous or batch)	Species of grown plants	Influent nitrogen compounds concentration	% Removal	Ref.
Anammox process	Synthetic wastewater	Lab scale (1.5 L)	48 h	Subsurface horizontal	Continuous flow	Unplanted	TN loading = 58 g N/m ³ .d	75 %	[66]
Anammox process	Primary treated domestic sewage	Full scale	29 h	Subsurface horizontal	Continuous flow	Canna indica	TN = 76±7.8 mg/L	57 %	[67]
Anammox process	Hospital wastewater	Full scale	28 h	Subsurface horizontal	Continuous flow	Canna indica	TN = 76±5.9 mg/L	50 %	[67]
Anammox process	Livestock waste	Full scale		Subsurface horizontal	Continuous flow		NH ₃ - N= 140 mg/L		[68]
Anammox process	Synthetic wastewater	Lab scale (8 L)	1.5 L/d	Vertical	Continuous flow	Scirpus acutus	$\begin{array}{c} NH_3 - N = 100 \\ mg/L \end{array}$	25±7 %	[69]
Anammox process	Swine wastewater	Full scale	0.18 m ³ /d	Surface water flow	Intermittent flow	Myriophyllum aquaticum	TN = 380-650 mg/L.	86.2 - 97.8 %	[70]
Anammox process	Surface water	Lab scale (L=50 cm, W= 20 cm, H = 30 cm)	2- 4 d	Subsurface horizontal	Continuous flow	Iris pseudacorus	TN = 15 mg/L	90 %	[71]
Partial- nitrification / anammox	Domestic wastewater	Full scale	First stage 1.15 ±0.13 d and second stage is 5 d	1 st stage is vertical and 2 nd stage is subsurface horizontal	Intermittent (feeding 3.5 d with 7 days intervals)	Phragmites	TN = 31-78 mg/L	53.94 - 54.83 %	[72]
Anammox process	Domestic wastewater	Lab scale (L, W and H of 1500, 400 and 700 mm) ,	4 d	Subsurface horizontal	Continuous flow	Calamus	TN = 25.77±7.58 mg/L	48 %	[73]
Anammox process	Secondary treated sewage	Full scale	0.5 - 1.5 ML/ d.	Surface water flow	Intermittent flow (2 weeks flood / 2 weeks dry)	Unplanted			[74]

Table 1. Removal efficiencies and operational conditions for the investigated constructed wetlands

 Using different biological nitrogen removal pathways

Biological Nitrogen removal process	Water used in the experiments	Scale of the experiments	Flow rate, HRT or HLR	Horizontal or vertical flow	Feed type (intermittent, continuous or batch)	Species of grown plants	Influent nitrogen compounds concentration	% Removal	Ref.
Partial nitrification/ denitrification	Synthetic wastewater	Lab scale (diameter = 20 cm and depth = 30 cm)	0.03 m ³ /m ² .d	Vertical	Continuous flow	Unplanted	TN load = 0.57 g N/m ² .d	55–90 %	[75]
CANON process	Livestock wastewater	Lab scale (1 m height, 9.3 cm in diameter)		Vertical	Tidal flow (10 min feeding, variable flood time, 10 min drain and variable rest time)	Common reeds.	TN load = 15 g N/m ² .d	80 %	[76]
CANON process	Digested swine wastewater	Lab scale (diameter of 20 cm and depth of 80 cm).	0.02 m ³ /m ² .d	Vertical	Continuous flow	Reeds	TN = 487.60 ± 38.74 mg/L	76.74 ± 7.30 %	[77]
Anammox process	low polluted domestic wastewater	Lab scale (600 L)		Vertical	Intermittent flow (48 hr. interval)	Canna indica	TN = 3.91 ± 1.71 mg/L	66 ± 0.9 to 88 ± 2.4 %	[78]
Anammox process	Rural wastewater	Lab scale (dia. = 41.5 cm and height = 80 cm)	20 L/d	Vertical followed by subsurface horizontal	Intermittent flow (feeding 2 days/ rest 5 days)	Reeds.	TNK = 202 ± 35.2	48 -53%	[79]
Simultaneous nitritation, anammox and denitrification	Anaerobic digested dairy manure	Lab scale (diameter of 15.2 cm and a total height of 75 cm)	1 d in each saturated layer	Vertical	Batch mode (fill/ 7 days reaction/drain)	Cyperus alternifolius	NH ₃ - N= 450 mg N/L	9.1 ± 0.6 (g N/m ² .d)	[80]

Table 1. (continued)

Biological Nitrogen removal process	Water used in the experiments	Scale of the experiments	Flow rate, HRT or HLR	Horizontal or vertical flow	Feed type (intermittent, continuous or batch)	Species of grown plants	Influent nitrogen compounds concentration	% Removal	Ref.
Anammox process	Synthetic wastewater	Lab scale (1.5 L)	48 h	Subsurface horizontal	Continuous flow	Unplanted	TN loading = $58 \text{ g N/m}^3 \text{ day}$	77.5%	[81]
Partial nitrification- anammox process	Low ammonium concentration synthetic wastewater	Lab scale (diameter of 20 cm, height of 130 cm)	16 h	Vertical	Batch mode (15 min. fill/ variable reaction time/15 min drain)	Typha latifolia	TN = 25-30 mg/L.	81.11 ± 2.92 %.	[82]
Nitritation / anammox	Synthetic wastewater	Lab scale (68 L)	34 L/week	Surface water flow	Batch mode (fill/7days reaction/drain)	T. latifolia	TIN = 367.9 ± 12.6 mg N/L	$29\pm6~\%$	[83]
CANON	Synthetic domestic wastewater.	Lab scale (diameter of 10 cm and a length of 100 cm)	3.5 h	Vertical	Tidal flow (7 min feeding, 3.5 h flood, 7 min drain and 30 min rest)	Phragmites australis	TN = 16.7 ± 0.29 mg / L	67 %	[84]
Anammox process	Treated domestic wastewater	Full scale	30 m ³ /day	Surface water flow	Continuous flow	Rice	NH3 -N =7.6 mg/L	50 %	[85]
Anammox process	Domestic sewage	Lab scale (L=1500, W= 400 and h= 700mm)	3 days	Subsurface horizontal	Continuous flow	Calamus	TN = 29.66 ± 3.73 mg/L	90%	[86]
CANON	Domestic sewage	Lab scale (diameter of 20, depth of 80 cm)	4 h	Vertical	Tidal flow (10 min feeding, 240 min flood, 10 min drain and 100 min rest)	Reeds	TN = 42.97 ± 2.85 mg/L.	127 ± 13.78 mg/L. d	[87]

Table 1. (continued)

Biological Nitrogen removal process	Water used in the experiments	Scale of the experiments	Flow rate, HRT or HLR	Horizontal or vertical flow	Feed type (intermittent, continuous or batch)	Species of grown plants	Influent nitrogen compounds concentration	% Removal	Ref.
Simultaneous heterotrophic and autotrophic denitrification	Synthetic wastewater	Lab scale (700 mm height, 160 mm in diameter)	24 h	Vertical	Continuous flow	Canna indica		TN removal 68.8 ± 7.9%	[88]
partial denitrification -anammox	Secondary effluent domestic sewage	Lab scale (1.2 m \times 0.8 m \times 0.6 m),	10 h	Vertical	Tidal flow (1 h flood/ 2 h drain)	Unplanted	TN = 34.23 ± 5 mg/L	81.18 %	[89]
Anammox process	Synthetic wastewater	Lab scale (1.0 m× 1.0 m× 1.0 m)	12 h	Vertical	Batch mode (12 h fill/ 12 h drain)	Reeds		55 -64%	[90]

Table 1. (continued)

8.5. Oxygen limited Autotrophic Nitrification– Denitrification (OLAND)

This process is another nitrogen removal technique using a single reactor. In this process, ammonia oxidizing bacteria oxidize a portion of ammonia to nitrite using oxygen while the other portion of ammonia is used to reduce the nitrite to nitrogen gas. The main advantages of OLAND are 63% less oxygen requirement and no need for an external alkalinity source

9. Conclusion

Constructed wetlands have been used successfully to remove nitrogen through the nonconventional nitrogen removal pathways such as partial nitrification, CANON and ANAMMOX. However, the widespread implementation is constrained by the difficulty of controlling operating parameter such as dissolved oxygen, carbon availability, temperature and pH. Moreover, this review revealed that the most common non-conventional nitrogen removal process implemented in constructed wetlands is ANAMMOX. however. simultaneous nitrification and denitrification, partial and have nitrification CANON been implemented successfully. Furthermore, the review showed that the research experiments used both lab scale and full scale constructed wetlands, different wetlands configurations (free surface wetland, horizontal and vertical subsurface wetlands) and different feeding strategies (batch, intermittent and continuous flow) granting more confidence for the application of this methods. Finally, although the non-conventional nitrogen novel removal pathways have been applied successfully and can reduce the requirements of oxygen and carbon compared to the conventional process of operation, there are still some challenging points

that should stimulate more studies that aim to facilitate operation, lower costs, and enhance nitrogen removal.

Acknowledgements

The authors would like to thank Mustansiriyah University (https://uomustansiriyah.edu.iq) Baghdad – Iraq for its support in the present work.

Conflict of interest

The publication of this article causes no conflict of interest.

Abbreviations

ANAMMOX	Anaerobic oxidation	ammonium				
CANON	Completely	autotrophic				
	nitrogen					
	removal over nitrite					
HRT	Hydraulic retention time					
OLAND	Oxygen limited nitrification-denit	1				
TN	Total nitrogen					
TIN	Total inorganic nitrogen					

10. References

- Wu, H., et al. (2015). A review on the sustainability of constructed wetlands for wastewater treatment: design and operation. Bioresource technology, 175: p. 594-601.
- Zhang, D.Q., et al. (2014). Application of constructed wetlands for wastewater treatment in developing countries–a review of recent developments (2000–2013). Journal of environmental management. 141: p. 116-131.

- 3. Liu, R., et al. (2015). A review of incorporation of constructed wetland with other treatment processes. Chemical Engineering Journal. 279: p. 220-230.
- 4. Langan, C., et al. (2018). Tropical wetland ecosystem service assessments in East Africa; A review of approaches and challenges. Environmental Modelling & Software. 102: p. 260-273.
- 5. Xu, X., et al.(2020). Wetland ecosystem services research: A critical review. Global Ecology and Conservation. 22: p. e01027.
- 6. Mekonnen, A., S. (2015). Leta, and K.N. Njau, Wastewater treatment performance efficiency of constructed wetlands in African countries: a review. Water Science and Technology :(1)71 .p. 1-8.
- Ingrao, C., S. (2020). Failla, and C. Arcidiacono, A comprehensive review of environmental and operational issues of constructed wetland systems. Current Opinion in Environmental Science & Health. 13: p. 35-45.
- Sehar, S. and H. Nasser (2019). Wastewater treatment of food industries through constructed wetland: a review. International Journal of Environmental Science and Technology. 16(10): p. 6453-6472.
- 9. Li, Y., et al. (2014). A review on removing pharmaceutical contaminants from wastewater by constructed wetlands: design, performance and mechanism. Science of the Total Environment. 468: p. 908-932.
- 10. Liang, Y., et al. (2017). Constructed wetlands for saline wastewater treatment: A

review. Ecological Engineering. 98: p. 275-285.

- 11. Wu, S., et al. (2013). Sulphur transformations in constructed wetlands for wastewater treatment: a review. Ecological engineering. 52: p. 278-289.
- 12. Khan, N.A., et al. (2020). Horizontal sub surface flow Constructed Wetlands coupled with tubesettler for hospital wastewater treatment. Journal of environmental management. 267: p. 110627.
- 13. Wang, M., et al. (2018). Application of constructed wetlands for treating agricultural runoff and agro-industrial wastewater: a review. Hydrobiologia. 805(1): p. 1.31-
- 14. Jain, M., et al. (2020). A review on treatment of petroleum refinery and petrochemical plant wastewater: a special emphasis on constructed wetlands. Journal of Environmental Management. 272: p. 111057.
- 15. Saeed, T., et al. (2018). Industrial wastewater treatment in constructed wetlands packed with construction materials and agricultural by-products. Journal of Cleaner Production. 189: p. 442-453.
- 16. Liu, X., et al. (2019). A review on removing antibiotics and antibiotic resistance genes from wastewater by constructed wetlands: performance and microbial response. Environmental Pollution. 254: p. 112996.
- 17. Gagnon, V., et al. (2010). Treatment of hydroponics wastewater using constructed wetlands in winter conditions. Water, Air, & Soil Pollution. 212 :(1)p. 483-490.
- 18. Hussein, A. and M. Scholz. (2017). Dye wastewater treatment by vertical-flow

constructed wetlands. Ecological Engineering. 101: p. 28-38.

- 19. Herouvim, E., et al. (2011). Treatment of olive mill wastewater in pilot-scale vertical flow constructed wetlands. Ecological engineering. 37(6): p. 931-939.
- 20. Sultana, M.-Y., et al. (2015).
 Constructed wetlands in the treatment of agro-industrial wastewater: A review.
 Hemijska industrija. 69(2): p. 127-142.
- 21. Foladori, P., J. Ruaben, and A.R. (2013). Ortigara, Recirculation or artificial aeration in vertical flow constructed wetlands: a comparative study for treating high load wastewater. Bioresource technology. 149: p. 398-405.
- 22. Wang, Z., et al. (2013). Screening of phosphate-removing substrates for use in constructed wetlands treating swine wastewater. Ecological Engineering. 54: p. 57-65.
- 23. Carvalho, P.N., et al. (2013). Potential of constructed wetlands microcosms for the removal of veterinary pharmaceuticals from livestock wastewater. Bioresource technology. 134: p. 412-416.
- 24. Saeed, T. and G. Sun. (2013). A labscale study of constructed wetlands with sugarcane bagasse and sand media for the treatment of textile wastewater. Bioresource technology. 128: p. 438-447.
- 25. Qasaimeh, A., H. AlSharie, and T. Masoud. (2015). A review on constructed wetlands components and heavy metal removal from wastewater. Journal of Environmental Protection. 6(07): p. 710.
- 26. Maine, M.A., et al. (2019). Hybrid constructed wetlands for the treatment of wastewater from a fertilizer manufacturing plant: Microcosms and field scale

experiments. Science of the Total Environment. 650: p. 297-302.

- 27. Vymazal, J. and L. Kröpfelová.(2009).
 Removal of nitrogen in constructed wetlands with horizontal sub-sureface flow: a review .
 Wetlands. 29(4): p. 1114-1124.
- Lee, C.g., T.D. Fletcher, and G. Sun.
 (2009). Nitrogen removal in constructed wetland systems. Engineering in life sciences. 9(1): p. 11-22.
- 29. Zhuang, L.-L., et al. (2019). The configuration, purification effect and mechanism of intensified constructed wetland for wastewater treatment from the aspect of nitrogen removal: A review. Bioresource Technology. 293: p. 122086.
- 30. Saeed, T. and G. Sun. (2012). A review on nitrogen and organics removal mechanisms in subsurface flow constructed wetlands: dependency on environmental parameters, operating conditions and supporting media. Journal of environmental management. 112: p. 429-448.
- 31. Vymazal, J. (2013). The use of hybrid constructed wetlands for wastewater treatment with special attention to nitrogen removal: a review of a recent development. Water research. 47(14): p. 4795-4811.
- 32. Wu, S., et al. (2014). Development of constructed wetlands in performance intensifications for wastewater treatment: a nitrogen and organic matter targeted review. Water research. 57: p. 40-55.
- 33. Hang, Q., et al. (2016). Application of plant carbon source for denitrification by constructed wetland and bioreactor: review of recent development. Environmental Science and Pollution Research :(9)23 .p. 8260-8274.

- 34. Ilyas, H. and I. Masih. (2017). The performance of the intensified constructed wetlands for organic matter and nitrogen removal: A review. Journal of environmental management. 198: p. 372-383.
- 35. Tang, S., et al. (2020). Microbial coupling mechanisms of nitrogen removal in constructed wetlands: a review. Bioresource Technology. 314: p. 123759.
- Martínez-Espinosa, C., et al. (2021).
 Denitrification in wetlands: A review towards a quantification at global scale.
 Science of the total environment. 754: p. 142398.
- 37. Rampuria, A., et al. (2021). Novel microbial nitrogen transformation processes in constructed wetlands treating municipal sewage: a mini-review. World Journal of Microbiology and Biotechnology. 37(3): p. 1-11.
- 38. Pavlineri, N., N.T. Skoulikidis, and V.A. Tsihrintzis. (2017). Constructed floating wetlands: a review of research, design, operation and management aspects, and data meta-analysis. Chemical Engineering Journal. 308: p. 1120-1132.
- 39. Colares, G.S., et al. (2020). Floating treatment wetlands: A review and bibliometric analysis. Science of the Total Environment. 714: p. 136776.
- 40. Bi, R., et al. (2019) Giving waterbodies the treatment they need: a critical review of the application of constructed floating wetlands. Journal of Environmental Management. 238: p. 484-498.
- 41. Ilyas, H. and I. Masih. (2017).Intensification of constructed wetlands for land area reduction: a review.

Environmental Science and Pollution Research. 24(13): p. 12081-12091.

- 42. Almuktar, S.A., S.N. Abed, and M. Scholz. (2018). Wetlands for wastewater treatment and subsequent recycling of treated effluent: a review. Environmental Science and Pollution Research. 25(24): p. 23595-23623.
- 43. Valipour, A. and Y.-H. Ahn. (2017). A review and perspective of constructed wetlands as a green technology in decentralization practices. Green Technologies and Environmental Sustainability. p. 1-43.
- 44. Gorgoglione, A. and V. Torretta.
 (2018). Sustainable management and successful application of constructed wetlands: a critical review. Sustainability. 10(11): p. 3910.
- 45. Parde, D., et al. (2021). A review of constructed wetland on type, treatment and technology of wastewater. Environmental Technology & Innovation. 21: p. 101261.
- 46. Kataki, S., et al. (2021). Constructed wetland, an eco-technology for wastewater treatment: A review on types of wastewater treated and components of the technology (macrophyte, biolfilm and substrate). Journal of Environmental Management. 283: p. 111986.
- 47. Wang, H., J. Xu, and L. Sheng. (2020).Purification mechanism of sewage from constructed wetlands with zeolite substrates: a review. Journal of Cleaner Production. 258: p. 120760.
- 48. Deng, S., J. Chen, and J. Chang. (2021). Application of biochar as an innovative substrate in constructed wetlands/biofilters for wastewater treatment: Performance and ecological

benefits. Journal of Cleaner Production. 293: p. 126156.

- 49. Blanco, I., et al. (2016). Basic oxygen furnace steel slag aggregates for phosphorus treatment. Evaluation of its potential use as a substrate in constructed wetlands. Water Research. 89: p. 355-365.
- 50. Yin, H., X. Yan, and X. Gu. (2017). Evaluation of thermally-modified calciumrich attapulgite as a low-cost substrate for rapid phosphorus removal in constructed wetlands. Water Research. 115: p. 329-338.
- 51. Wang, R., et al. (2022). Can we use mine waste as substrate in constructed wetlands to intensify nutrient removal? A critical assessment of key removal mechanisms and long-term environmental risks. Water research. 210: p.118009.
- 52. Babatunde, A.O., J.L. Kumar, and Y. Zhao. (2011). Constructed wetlands using aluminium-based drinking water treatment sludge as P-removing substrate: should aluminium release be a concern? Journal of Environmental Monitoring. 13(6): p. 1775-1783.
- 53. Wang, Z., et al., (2013), Study of oyster shell as a potential substrate for constructed wetlands. Water science and technology. 67(10): p. 2265-2272.
- 54. Cheng, S., et al. (2021). Comprehensive evaluation of manganese oxides and iron oxides as metal substrate materials for constructed wetlands from the perspective of water quality and greenhouse effect. Ecotoxicology and Environmental Safety. 221: p. 112451.
- 55. Marcelino, G.R., et al. (2020). Construction waste as substrate in vertical subsuperficial constructed wetlands treating organic matter, ibuprofenhene,

acetaminophen and ethinylestradiol from low-strength synthetic wastewater. Science of the Total Environment. 728: p. 138771.

- Li, H., et al. (2017). Nitrogen removal 56. in wood chip combined substrate baffled subsurface-flow constructed wetlands: impact of matrix arrangement and intermittent aeration. Environmental Science and Pollution Research. 24(5): p. 5032-5038.
- 57. Zhang, H., et al. (2021). A review on China's constructed wetlands in recent three decades: Application and practice. journal of environmental sciences. 104: p. 53-68.
- 58. Yan, Y. and J. Xu. (2014). Improving winter performance of constructed wetlands for wastewater treatment in northern China: a review. Wetlands. 34(2): p. 243-253.
- 59. Varma, M., et al. (2021). A review on performance of constructed wetlands in tropical and cold climate: Insights of mechanism, role of influencing factors, and system modification in low temperature. Science of the Total Environment. 755: p. 142540.
- 60. Wang, M., et al. (2017). Constructed wetlands for wastewater treatment in cold climate—A review. Journal of Environmental Sciences. 57: p. 293-311.
- 61. Garcia, J., et al. (2010). Contaminant removal processes in subsurface-flow constructed wetlands: a review .Critical Reviews in Environmental Science and Technology. 40(7): p. 561-661.
- 62. Golden, H.E. et al. (2019). Nonfloodplain wetlands affect watershed nutrient dynamics: A critical review. Environmental Science & Technology. 53(13): p. 7203-7214.

- 63. Ji, B., et al. (2020). Can subsurface flow constructed wetlands be applied in cold climate regions? A review of the current knowledge. Ecological Engineering. 157: p. 105992.
- 64. Zhu, G., et al. (2008). Biological removal of nitrogen from wastewater. Reviews of environmental contamination and toxicology: p. 159-195.
- 65. Saeed, T. and G. Sun. (2017). A comprehensive review on nutrients and organics removal from different wastewaters employing subsurface flow constructed wetlands. Critical Reviews in Environmental Science and Technology. 47(4): p. 203-288.
- 66. Li, H., Z. Chi, and B. Yan. (2019). Successful start-up of the anammox process in constructed wetland microcosms: influence of the electron acceptors on performance, microbial community, and functional genes. Environmental Science and Pollution Research. 26(5): p. 5202-5209.
- 67. Rampuria, A., A.B. Gupta, and U. Brighu, (2020). Nitrogen transformation processes and mass balance in deep constructed wetlands treating sewage, exploring the anammox contribution. Bioresource Technology. 314: p. 123737.
- 68. Wang, Y.-F., et al. (2019). Interactions and responses of n-damo archaea, n-damo bacteria and anammox bacteria to various electron acceptors in natural and constructed wetland sediments. International Biodeterioration & Biodegradation. 144: p. 104749.
- 69. Shuai, W. and P.R. (2019). Jaffé, Anaerobic ammonium oxidation coupled to iron reduction in constructed wetland

mesocosms. Science of the total environment. 648: p. 984-992.

- 70. Chen, L., et al. (2017). Anaerobic ammonium oxidation in sediments of surface flow constructed wetlands treating swine wastewater. Applied microbiology and biotechnology. 101(3): p. 1301-1311.
- 71. Chen, D., et al. (2019). Denitrificationand anammox-dominant simultaneous nitrification, anammox and denitrification (SNAD) process in subsurface flow constructed wetlands. Bioresource technology. 271: p. 298-305.
- 72. Dong, Z. and T. Sun. (2007). A potential new process for improving nitrogen removal in constructed wetlands— promoting coexistence of partial-nitrification and ANAMMOX. Ecological engineering. 31(2): p. 69-78.
- 73. Wang, L. and T. Li. (2015). Effects of seasonal temperature variation on nitrification, anammox process, and bacteria involved in a pilot-scale constructed wetland. Environmental Science and Pollution Research. 22(5): p. 3774-3783.
- 74. Erler, D.V., B.D. Eyre, and L. Davison. (2008). The contribution of anammox and denitrification to sediment N2 production in a surface flow constructed wetland. Environmental Science & Technology. 4 :(24)2p. 9144-9150.
- 75. Fu, G., et al. (2016). Effects of nitrogen removal microbes and partial nitrification-denitrification in the integrated vertical-flow constructed wetland. Ecological Engineering. 95: p. 83-89.
- 76. Hu, Y., X. Zhao, and Y. Zhao. (2014). Achieving high-rate autotrophic nitrogen removal via Canon process in a modified single bed tidal flow constructed wetland.

Chemical Engineering Journal. 237: p. 329-335.

- 77. Huang, M., Z. Wang, and R. Qi. (2017). Enhancement of the complete autotrophic nitrogen removal over nitrite process in a modified single-stage subsurface vertical flow constructed wetland: Effect of saturated zone depth. Bioresource technology. 233: p. 191-199.
- 78. Huang, T., et al. (2020). A stable simultaneous anammox, denitrifying anaerobic methane oxidation and denitrification process in integrated vertical constructed wetlands for slightly polluted wastewater. Environmental Pollution. 262: p. 114363.
- 79. Kraiem, K., et al. (2019). Comparative study on pilots between ANAMMOX favored conditions in a partially saturated vertical flow constructed wetland and a hybrid system for rural wastewater treatment. Science of the total environment. 670: p. 644-653.
- 80. Li, H. and W. Tao, (2017).Efficient ammonia removal in recirculating vertical flow constructed wetlands: complementary roles of anammox and denitrification in simultaneous nitritation, anammox and denitrification process. Chemical Engineering Journal. 317: p. 972-979.
- 81. Li, H., Z. Chi, and B. Yan. (2018). Insight into the impact of Fe 3 O 4 nanoparticles on anammox process of subsurface-flow constructed wetlands under long-term exposure. Environmental Science and Pollution Research. 25(29): p. 29584-29592.
- 82. Lin, Z., et al. (2020). Autotrophic nitrogen removal by partial nitrification-anammox process in two-stage sequencing

batch constructed wetlands for low-strength ammonium wastewater. Journal of Water Process Engineering. 38: p. 101625.

- 83. Tao, W., et al. (2012). Nitrogen removal in constructed wetlands using nitritation/anammox and nitrification /denitrification: effects of influent nitrogen concentration. Water environment research. 84(12): p. 2099-2105.
- 84. Khajah, M. and A. Babatunde. (2016). Investigation of Nitrogen Removal via CANON Process in a Single Stage Constructed Wetland System. Journal of Water Sustainability. 6(2): p. 43.
- 85. Waki, M., et al. (2015). Distribution of anammox bacteria in a free-water-surface constructed wetland with wild rice (Zizania latifolia). Ecological Engineering. 81: p. 165-172.
- 86. Wang, L .and T. Li. (2011). Anaerobic ammonium oxidation in constructed wetlands with bio-contact oxidation as pretreatment. Ecological Engineering. 37(8): p. 1225-1230.
- 87. Wang, Z., et al. (2017). Enhancing nitrogen removal via the complete autotrophic nitrogen removal over nitrite process in a modified single-stage tidal flow constructed wetland. Ecological Engineering. 103: p. 170-179.
- 88. Xu, D., et al. (2017). Bacterial community and nitrate removal by simultaneous heterotrophic and autotrophic denitrification in a bioelectrochemically-assisted constructed wetland. Bioresource technology. 245: p. 993-999.
- 89. Zhan, X., et al. (2020). Treatment of secondary effluent by a novel tidal-integrated vertical flow constructed wetland using raw sewage as a carbon source: Contribution of

partial denitrification-anammox. Chemical Engineering Journal. 395: p. 125165.

Zhu, G., et al. (2011). Anammox 90. bacterial abundance, biodiversity and activity in a constructed wetland. Environmental science & technology. 45(23): p. 9951.9958-